What is PICCOLO?

An Overview of an Observational Measure of Developmental Parenting

Lori A. Roggman



Early Years Assessment Conference Vancouver, BC May, 2009

What is PICCOLO?

Parenting Interactions with Children: Checklist of Observations Linked to Outcomes

PICCOLO is observational measure of positive parenting interactions with very young children that is:

- Easy to use
- Practical
- Reliable
- Valid

What does **PICCOLO** measure?

We identified 4 important kinds of "developmental parenting" behaviors from the research literature:

- Affection
- Responsiveness
- Encouragement
- Teaching

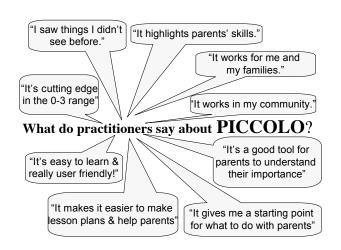
These kinds of parenting behaviors predict better child development outcomes.

What does PICCOLO look like?

A list of observable parenting behaviors, with a rating scale from 1 to 3 for each behavior.

The behaviors predict positive child outcomes:

- Cognitive development
- Vocabulary
- Behavior



Why use PICCOLO?

- to assess parenting skills
- to guide parenting interventions
- to track program outcomes

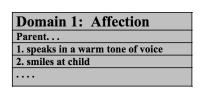
How was **PICCOLO** developed?

• Used data & video archive mostly from national Early Head Start Research & Evaluation Project

• Collected new data from 4,500+ clips of2,000+ families

• Selected best 29 items from 100+ items Each domain has a list of 7-8 behaviors.

For example:



Each item has coding guidelines

Parent	Observation Guidelines		
1. speaks in a	Parent's voice is positive in tone and may show enthusiasm		
warm tone of	or tenderness. A parent who talks little but speaks warmly		
voice	should be coded highly.		
2. smiles at	Parent directs smiles toward child, although parent and child		
child	do not necessarily need to be looking at each other when		
	smile occurs. Includes small smiles.		

Each item is scored as 0, 1, or 2

None	Some	Lots
0	1	2

Scoring

0 – "None" - Absent; didn't see, not observed.

1 – "Some" - Barely there; seen sometimes.

2 – "Lots" - Consistently there; seen often.

PICCOLO is ...

- Positive: PICCOLO items describe positive parenting.
- **Practical**: **PICCOLO** helps practitioners identify parenting **strengths** to encourage parents to do more.
- Culturally Relevant: PICCOLO was developed from videotaped parenting interactions of
 - European-Americans
 - Latino-Americans
 - African-Americans

PICCOLO is ...

- **Reliable**: Independent observers rate **PICCOLO** items similarly,
 - over 70% agreement across all ethnic groups
 - 2 of 3 observers agree over 90% of the time
 - inter-rater reliability, r = .85

and PICCOLO domain items "hang together"

- alpha > .70 across domains & ethnic groups
- single factor structure within each domain

PICCOLO is ...

- Valid: PICCOLO has good content, construct, and predictive validity.
- content validity: practitioners' importance ratings
- *construct validity*: correlations with similar measures
- predictive validity: correlations with child outcomes

Content Validity

Practitioners rated each PICCOLO item on 0-3 scale

- 0 = not at all important
- 1 = somewhat important
- 2 = fairly important
- 3 = very important

Selected items averaged 2.6, eliminated items 2.3.

Average importance

• Affection	2.7
• Responsiveness	2.6
• Encouragement	2.6
Teaching	2.4

Construct Validity

In all age (14m, 24m, 36m) & ethnic groups, similar measures are correlated with **PICCOLO** domains:

- *Affection* with *positive regard*, r > .50
- Responsiveness with sensitivity, r > .39
- *Teaching/Talking* with *cognitive stimulation*, r > .50
- *Encouragement* with supportiveness*, r > .50

Predictive Validity

PICCOLO correlates with the following outcomes, at various times, for all ethnic groups:

- Cognitive development
- Vocabulary
- Behavior

Domain 1: Affection

Definition: Warmth, physical closeness, and positive expressions toward child.

Affection is related to

- less antisocial behavior
- better adjustment
- more compliance
- greater cognitive ability
- more school readiness

Research by Caspi, et al. (2004), Dodici et al. (2003), Estrada et al. (1987), MacDonald (1992), Petrill et al., (2004), and Sroufe et al. (1990).

Affection items

Parent		
1. speaks in a warm tone of voice		
2. smiles at child		
3. praises child		
4. is physically close to child		
5. uses positive expressions with child		
6. is engaged in interacting with child		
7. shows emotional support toward child		

Domain 2: Responsiveness

Definition: Responding to child's cues, emotions, words, interests, and behaviors.

Responsiveness is related to

- more secure attachment
- better cognitive & social development
- better language development
- fewer behavior problems
- better emotion regulation & empathy

Research by Bornstein & Tamis-LeMonda (1989), Davidov & Grusec (2006), Landry et al. (2001), Spencer & Meadow-Orlans (1996), Tamis-LeMonda et al. (2001), Volker et al., (1999), and Wakschlag & Hans (1999).

Responsiveness items

Parent		
1. pays attention to what child is doing		
2. changes pace or activity to meet child's interests or needs		
3. is flexible about child's change of activities or interests		
4. follows what child is trying to do		
5. responds to child's emotions		
6. looks at child when child talks or makes sounds		
7. replies to child's words or sounds		

Domain 3: Encouragement

Definition: Active support of child's exploration, effort, skills, initiative, curiosity, creativity, and play.

Encouragement is related to

- less negativity
- willingness to try challenging tasks
- better cognitive & social development
- better language development

Research by Frodi et al. (1985), Ispa et al. (2004), Hart & Risley (1995), Landry et al. (1997), and Kelly et al. (2000).

Encouragement items

Parent		
1. waits for child's response after making a suggestion		
2. encourages child to handle toys		
3. supports child's choices or activity changes		
4. supports child in doing things on his/her own		
5. verbally encourages child's efforts		
6. offers suggestions to help child		
7. shows enthusiasm about what child is doing		

Domain 4: Teaching

Definition: Shared conversation and play, cognitive stimulation, explanations, and questions.

Teaching is related to

- better cognitive & social development
- better language development
- more conversation
- more emergent literacy skills

Research by Baumwell et al., (1997), Carpenter et al., (1998), Hart & Risley (1995), Hockenberger et al. (1999), Laasko et al. (1999), and Tamis-LeMonda et al., (2001).

Teaching items

Parent	
1. explains reasons for something to child	
2. suggests activities to extend what child is doing	
3. repeats or expands child's words or sounds	
4. labels objects or actions for child	
5. engages in pretend play with child	
6. does activities in a sequence of steps	
7. talks to child about characteristics of objects	
8. asks child for information	

HOW TO USE PICCOLO WITH FAMILIES



(or any parenting observation measure)

How do I select PICCOLO observation activities?

Select activities that . . .

- fit program goals
- can be done in limited space
- engage both parent and child
- last at least 10 minutes

Activities for PICCOLO observations

- Picture books (*Hungry Caterpillar, Good Night Moon*, etc.)
- Puzzles, blocks, play-dough, art materials
- Pretend play toys
- Family routines
- Planned home visit activities







Tips for doing PICCOLO Observations with Families

- Tell parents you'll do observations regularly.
- Be flexible--re-schedule if needed.
- Offer choices of activities.
- Do the observation where the family is comfortable.
- If video recording, offer a copy of the video.

When to do PICCOLO Ratings

- "Live" *
- Immediately after home visit--while memorable
- Later while watching video (most common)
 - alone--identify strengths to support
 - with parent--evidence-based intervention
 - with supervisor--for reflection and planning

Video-recording Guidelines

- Set up in a quiet place.
- Both parent and child in viewfinder.
- Faces, hands, materials in viewfinder.
- Don't face a light or sunny window!
- Check viewfinder
- Record for 10 minutes.
- Check viewfinder



When you use PICCOLO with parents be...

Positive: Emphasize what parents do well and often.

Practical: Ask when parents can do more **PICCOLO** behaviors as part of regular activities.

Culturally Sensitive: Ask parents what kinds of parenting interactions are important to them.


How to use PICCOLO to plan intervention

- 1. Look for highest **PICCOLO** domain & item scores.
- 2. Ask what daily activities involve those behaviors.
- 3. Plan with parent to do that activity on a home visit.
- 4. During activity, ask about related parenting behaviors in that and other domains.

Strategies that work with PICCOLO

- Focus on child development
- Engage parent & child together
- Observe & comment on PICCOLO behaviors
- Plan activities together
- Involve the family in activities
- Use family activities & routines
- Be responsive, flexible,& supportive





Support materials available for **PICCOLO**



PICCOLO Researchers

Lori Roggman <u>FaLori@cc.usu.edu</u> Mark Innocenti <u>Minno@eiri.usu.edu</u>

Gina Cook
Vonda Jump
Jim Akers
Katie Christiansen
Cora Price
LauraMichele Gardner

Program Partners

Bear River Head Start, Logan, UT Davis Early Head Start, Layton, UT Guadalupe Schools Early Childhood Program, SLC, UT

Thanks!

We are grateful to the **parents** and **children** in the video clips used to develop the **PICCOLO** measure. Many of them were in the Early Head Start research project. We are also grateful to the **Early Head Start Research Consortium** and the **Head Start Bureau** for making those video clips available for research and to the **Administration for Children Youth & Families** for making the **PICCOLO** project possible through Grant #90YF0050.